

SADDLERS REACH
Chichester



## SADDLERS REACH

## Chichester





# THE RUTLAND



## THE RUTLAND

## 3 bedroom home



GROUND FLOC Kitchen / dining Sitting room	DR metres 5.00 × 3.40 4.80 × 2.80	feet / inches 16' 5" × 11' 2' 15' 9" × 9' 2"
FIRST FLOOR Bedroom 1 Bedroom 2 Bedroom 3	4.60 × 2.80 2.80 × 2.70 3.40 × 2.10	15' 1" × 9' 2" 8' 10" × 9' 2" 11' 2" × 6' 11"
ovn h	oven cup'd	cupboard measuring points

#### The Rutland | Saddlers Reach |

The floorplan has been produced for illustrative purposes only. Room sizes shown are between arrow points as indicated on plan. The dimensions have tolerances of + or -50mm and should not be used other than for general guidance. If specific dimensions are required, enquiries should be made to the sales consultant. The floor plans shown are not to scale. Measurements are based on the original drawings. Slight variations may occur during construction.

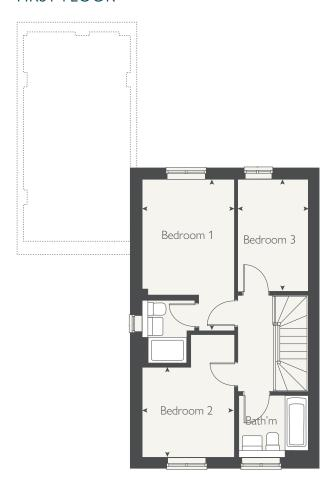
The illustrations shown are computer generated impressions of how the property may look and are indicative only. External details or finishes may vary on individual plots and homes may be built in either detached or attached styles depending on the development layout. Exact specifications, window styles and whether a property is left or right-handed may differ from plot to plot. Please speak to our sales consultant for specific plot details.

① Garage applies to selected plots only.
Please speak to our sales consultant for further details.

Produced by the Vistry Group Design Studio. SC09A DS10439 / 07.24



### FIRST FLOOR







# THE BADMINTON



## THE BADMINTON

## 2 bedroom home



GROUND FLOC	R n	netres	feet / inches
Kitchen	3.50	× 2.50	11' 6" × 8' 2"
Sitting / dining area	4.40	× 4.10	14′ 5″ × 13′ 5″
FIRST FLOOR			
Bedroom 1	4.10	× 3.40	13' 5" × 11' 2"
Bedroom 2	4.10	× 3.50	13' 5" × 11' 6"
ovn	oven	cup'd	cupboard
h	hob	< ≻	measuring points

#### The Badminton | Saddlers Reach |

The floorplan has been produced for illustrative purposes only. Room sizes shown are between arrow points as indicated on plan. The dimensions have tolerances of + or -50mm and should not be used other than for general guidance. If specific dimensions are required, enquiries should be made to the sales consultant. The floor plans shown are not to scale. Measurements are based on the original drawings. Slight variations may occur during construction.

The illustrations shown are computer generated impressions of how the property may look and are indicative only. External details or finishes may vary on individual plots and homes may be built in either detached or attached styles depending on the development layout. Exact specifications, window styles and whether a property is left or right-handed may differ from plot to plot. Please speak to our sales consultant for specific plot details.

\* Windows apply to selected plots only Please speak to our sales consultant for further details.

Produced by the Vistry Group Design Studio. SC09A DS10439 / 06.24



#### FIRST FLOOR







# THE HICKSTEAD



## THE HICKSTEAD

## 3 bedroom home



GROUND FLOO	DR metres	feet / inches
Kitchen / dining	5.40 × 3.30	17' 9" × 10' 10"
Sitting room	4.20 × 3.20	13' 9" × 10' 6"
FIRST FLOOR Bedroom 1 Bedroom 2 Bedroom 3	4.30 × 4.30 3.10 × 3.10 3.30 × 2.10	14' 1" × 14' 1" 10' 10" × 10' 2" 10' 10" × 6' 11"
ovn	oven cup'd	cupboard
h	hob ∢▶	measuring points

#### The Hickstead | Saddlers Reach |

The floorplan has been produced for illustrative purposes only. Room sizes shown are between arrow points as indicated on plan. The dimensions have tolerances of + or -50mm and should not be used other than for general guidance. If specific dimensions are required, enquiries should be made to the sales consultant. The floor plans shown are not to scale. Measurements are based on the original drawings. Slight variations may occur during construction.

The illustrations shown are computer generated impressions of how the property may look and are indicative only. External details or finishes may vary on individual plots and homes may be built in either detached or attached styles depending on the development layout. Exact specifications, window styles and whether a property is left or right-handed may differ from plot to plot. Please speak to our sales consultant for specific plot details.

Produced by the Vistry Group Design Studio. SC09A DS10439 / 06.24



### FIRST FLOOR







# THE PARWOOD



## THE PARWOOD

## 4 bedroom home



GROUND FLOO	OR metres	feet / inches
Kitchen / dining	$6.70 \times 2.70$	22' 0" × 8' 10"
Sitting room	$4.70 \times 3.30$	15' 5" × 10' 10"
Study	$3.30 \times 1.80$	10' 10" × 5' 11"
FIRST FLOOR		
Bedroom 1	4.30 × 3.40	14' 1" × 11' 2"
Bedroom 2	$3.50 \times 3.10$	11' 6" × 10' 2"
Bedroom 3	$3.40 \times 2.70$	11' 2" × 8' 10"
Bedroom 4	$3.10 \times 2.20$	10' 2" × 7' 3"
ovn	oven cup'd	cupboard
h	hob ∢ ➤	measuring points

#### The Parwood | Saddlers Reach |

The floorplan has been produced for illustrative purposes only. Room sizes shown are between arrow points as indicated on plan. The dimensions have tolerances of + or -50mm and should not be used other than for general guidance. If specific dimensions are required, enquiries should be made to the sales consultant. The floor plans shown are not to scale. Measurements are based on the original drawings. Slight variations may occur during construction.

The illustrations shown are computer generated impressions of how the property may look and are indicative only. External details or finishes may vary on individual plots and homes may be built in either detached or attached styles depending on the development layout. Exact specifications, window styles and whether a property is left or right-handed may differ from plot to plot. Please speak to our sales consultant for specific plot details.

Produced by the Vistry Group Design Studio. SC09A DS10439 / 06.24



#### FIRST FLOOR







# THE RICHMOND



## THE RICHMOND

## 3 bedroom home



GROUND FLOO	DR r	netres	feet / inches
Kitchen	3.13	× 2.68	10' 2" × 8' 9"
Dining area	3.14	× 2.40	10' 3" × 7' 8"
Sitting room	5.53	× 3.32	18' 1" × 10' 10"
FIRST FLOOR			
Bedroom 1	3.38	× 3.33	11' 1" × 10' 11"
Bedroom 2	3.60	× 3.18	11' 10" × 10' 5"
Bedroom 3	2.73	× 2.24	8' 9" × 7' 4"
ovn	oven	ffzs	fridge freezer space
h	hob	cup'd	cupboard
ds dishwashe	r space	< ≻	measuring points
ws washing machine	e space		

#### The RIchmond | <HTP code> <Region> |

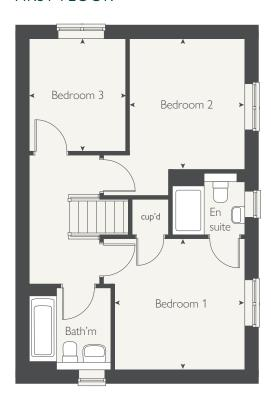
The floorplan has been produced for illustrative purposes only. Room sizes shown are between arrow points as indicated on plan. The dimensions have tolerances of + or -50mm and should not be used other than for general guidance. If specific dimensions are required, enquiries should be made to the sales consultant. The floor plans shown are not to scale. Measurements are based on the original drawings. Slight variations may occur during construction.

The illustrations shown are computer generated impressions of how the property may look and are indicative only. External details or finishes may vary on individual plots and homes may be built in either detached or attached styles depending on the development layout. Exact specifications, window styles and whether a property is left or right-handed may differ from plot to plot. Please speak to our sales consultant for specific plot details.

Produced by the Vistry Group Design Studio. SC09A DS10439 / 06.24



#### FIRST FLOOR







# THE WESTERFIELD



## THE WESTERFIELD

## 4 bedroom home



GROUND FLOOF	R m	etres	feet / inches
Kitchen / dining area	6.00 ×	4.10	19' 8" × 13' 5"
Sitting room	4.80 >	< 3.30	15' 9" × 10' 10"
FIRST FLOOR			
FIRST FLOOR			
Bedroom 1	3.70 ×	3.40	12' 2" × 11' 2"
Bedroom 2	3.80 x	2.40	12' 6" × 7' 10"
Bedroom 3	3.40 x	2.70	11' 2" × 8' 10"
Bedroom 4	3.10 ×	1.90	10' 2" × 6' 3"
ovn	oven	cup'd	cupboard
h	hob	< ≻	measuring points

#### The Westerfield | Saddlers Reach |

The floorplan has been produced for illustrative purposes only. Room sizes shown are between arrow points as indicated on plan. The dimensions have tolerances of + or -50mm and should not be used other than for general guidance. If specific dimensions are required, enquiries should be made to the sales consultant. The floor plans shown are not to scale. Measurements are based on the original drawings. Slight variations may occur during construction.

The illustrations shown are computer generated impressions of how the property may look and are indicative only. External details or finishes may vary on individual plots and homes may be built in either detached or attached styles depending on the development layout. Exact specifications, window styles and whether a property is left or right-handed may differ from plot to plot. Please speak to our sales consultant for specific plot details.


Produced by the Vistry Group Design Studio. SC09A DS10439 / 06.24



#### FIRST FLOOR







SADDLERS REACH
Chichester



## SADDLERS REACH

## Chichester

Use this guide to see what features are included in your new home. Your sales consultant will be happy to discuss the Personalise range of extras available.

	2 bedroom	The Badminton	3 bedroom	The Hickstead	The Richmond	The Rutland	4 bedroom	The Westerfield	The Parwood
KITCHEN							_		
Choice of Standard fitted kitchen (doors and worktops)		•		•	•	•			•
Choice of Premium fitted kitchen (doors and worktops)		•		•	•	•			•
Stainless steel sink and drainer (single bowl) with chrome mixer tap		•		•	•	•		•	•
Stainless steel sink and drainer (single bowl) with chrome mixer tap in utility					•				
Hotpoint induction hob with Indesit single ovenm with stainless steel hood		•		•	•	•		•	•
Pendant light fitting		•		•	•	•		•	•
Fridge / freezer space		•		•	•	•		•	•
Space for washing machine with plumbing and electrics in kitchen		•		•	•	•			•
Space for washing machine with plumbing and electrics in utility					•				
BATHROOMS AND EN SUITE(S)	·								
Ideal Standard contemporary white Concept Air sanitaryware		•		•	•	•			•
Ideal Standard close coupled WC to cloakroom		•				•			•
Handheld hair wash attachment				•	•	•			•
Shower over the bath (full height tiling to length and side of bath)		•							
Ideal Standard low profile shower tray with glass enclosure to bedroom 1 en suite		•		•	•	•			•
Choice of standard Porcelanosa wall tiling (splashback, 450mm over bath, and full-height to shower cubicle)*		•		•	•	•			•







The Hickstead The Richmond The Rutland

#### DOORS AND WINDOWS

PVCu double glazing to windows

Front door with multi-point security locking system and security chain

Double glazed PVCu French doors	•
GENERAL	
White painted walls and smooth white ceilings	•
Multi-media point in living room	•
TV point to bedroom 1	•
Thermostatic valves to all radiators (with the exception of rooms with separate thermostat control)	•
External light fitted to front porch and wiring for external light to rear door	•
Mains wired smoke detectors with battery back-up	•
Battery powered Carbon Monoxide detector (wall mounted) to be provided for each floor	•
Enclosed fenced rear garden, and garden gate (where applicable)	•
Landscaped front gardens	•
Patio slabs to rear garden	
NHBC Buildmark cover	•
First two years' customer service support from Countryside Homes	•

Fitted	as	standard	-	included	in	the	proper

<sup>\*</sup> Subject to stage of construction

•		
•	•	•
•	•	•

## SO MUCH CHOICE...

Part of the excitement of buying a new home is the thrill of being the first person to live in the property and having a brand new contemporary kitchen and modern bathroom. Our premium brand partners ensure that all of our fixtures and fittings comply with the latest Government building regulations and only branded appliances are installed in your new home.

Once you know what specification comes included, you'll have a choice from our specially selected tiles for your kitchen and bathrooms, as well as kitchen worktops and cupboard doors. You can then use the Countryside Homes Personalise brochure to add the finishing touches to your home to make it extra special for you!

From personalising your bathrooms with stunning ceramics, or adding smooth sliding wardrobes to your main bedroom, there are a wide range of additional options and upgrades available.

The availability of items is subject to the stage of build, and can vary by development and house type. Our sales consultants will be happy to provide guidance.







The specification shown is correct at the time of production. Countryside Homes is continually reviewing and updating the specification on all house / apartment types and therefore reserves the right to change specification details. Photographs depict typical Countryside Homes interiors and may include optional upgrades. For full details regarding the current specification and finishes, please speak to our sales consultant



